

### **Features**

- · Heatsink structure
- Low profile, typical thickness 0.8mm
- Super Low VF Schottky barrier diodes
- Moisture sensitivity: level 1, per J-STD-020
- High temperature soldering guaranteed: 260 ℃/10 seconds

## **Typical Applications**

For use of fast swiching in RF module, lighting, cellular phone, portable device, power supplies and other consumer applications.

Maximum Ratings (TA = 25 °C unless otherwise noted)					
Parameter	Symbol	PS2100	Unit		
Maximum repetitive peak reverse voltage	VRRM	100	V		
Maximum RMS voltage	VRMS	70	V		
Maximum DC blocking voltage	VDC	100	V		
Maximum average forward rectified current	IF(AV)	2.0	А		
Peak forward surge current 8.3 ms single half sine- wave superimposed on rated load	IFSM	50	А		
Rating for fusing(t<8.3ms)	l <sup>2</sup> t	10	A <sup>2</sup> sec		
Operating junction temperature range	TJ	- 55 to + 150	°C		
Storage temperature range	T <sub>STG</sub>	- 55 to + 150	°C		

Electrical Characteristics (TA = 25 °C unless otherwise noted)						
Parameter	Test Conditions	Symbol	Тур.	Max.	Unit	
Minimum Breakdown voltage	Ta=25°C,IR=1mA	V <sub>BR</sub>	100			
Instantaneous forward voltage	IF=2A,Ta=25℃	V <sub>F</sub>	0.77	0.80	Volts	
	IF=2A,Ta=125℃	V <sub>F</sub>	0.62	0.65		
Instantaneous reverse current	Ta=25°C	- I <sub>R</sub>	0.39	5	uA	
at rated DC blocking voltage	Ta=125°C		181	500	uA	
Typical junction capacitance	4.0 V, 1 MHz	CJ	60		pF	
Typical thermal resistance	juntion to ambient	$R_{\theta JA}^{1)}$	65			
	juntion to lead	$R_{\theta JL}^{1)}$	9		°C/W	
	juntion to case	$R_{\theta JC}^{2)}$	3	5		

Note:1), The thermal resistance from junction to ambient or lead, mounted on P.C.B with 5x5mm copper pads, 2 OZ, FR4 PCB

2), The thermal resistance from junction to case, mounted on P.C.B with recommended copper pads, 2 OZ, FR4 PCB



COMPLIANT

iSGA (SOD-123HS)



## **Ratings and Characteristics Curves**

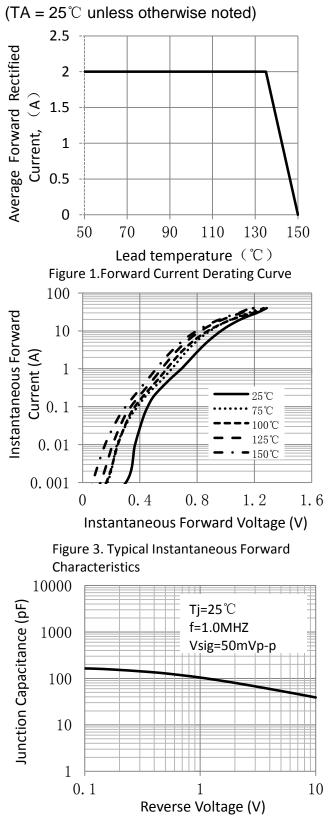
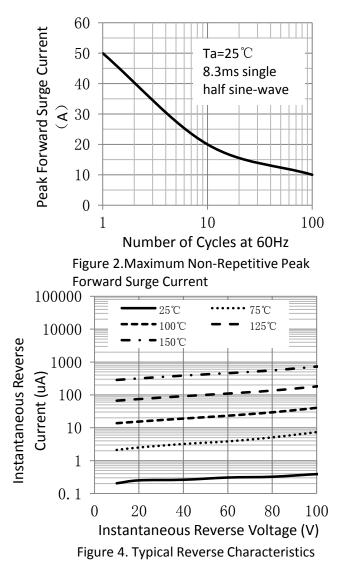


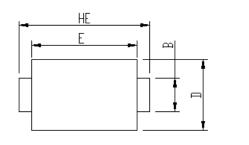
Figure 5. Typical Junction Capacitance

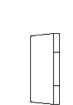


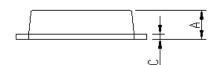


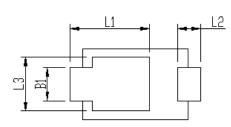
### **PS2100** Surface Mount Schottky Rectifier <u>Reverse Voltage 100V</u> Forward Current 2A

# **Package Outline Dimensions**



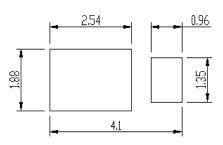






Package	iSGA		
Unit:mm	MIN	MAX	
А	0.75	0.90	
В	0.85	1.05	
B1	0.85	1.05	
С	0.1	0.25	
D	1.9	2.1	
E	2.9	3.1	
L1	2.0	2.45	
L2	0.4	0.85	
L3	1.3	1.7	
HE	3.5	3.9	

#### Soldering footprint

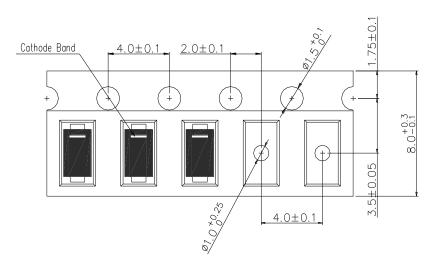


# **Packing Information**

Packing quantities:

Reel size	Quantity/reel	Quantity/inner Box	Quantity/Carton
7"	ЗK	30K	120K

#### **Tape & Reel Specification**





## **Disclaimers**

These materials are intended as a reference to assist our customers in the selection of the Suzhou Good-Ark product best suited to the customer's application; they do not convey any license under any intellectual property rights, or any other rights, belonging to Suzhou Good-Ark Electronics Co., Ltd.or a third party.

Suzhou Good-Ark Electronics Co., Ltd. assumes no responsibility for any damage, or infringement of any third-party's rights, originating in the use of any product data, diagrams, charts, programs, algorithms, or circuit application examples contained in these materials.

All information contained in these materials, including product data, diagrams, charts, programs and algorithms represents information on products at the time of publication of these materials, and are subject to change by Suzhou Good-Ark Electronics Co., Ltd. without notice due to product improvements or other reasons. It is therefore recommended that customers contact Suzhou Good-Ark Electronics Co., Ltd. or an authorized Suzhou Good-Ark Electronics Co., Ltd. for the latest product information before purchasing a product listed herein. The information described here may contain technical inaccuracies or typographical errors. Suzhou Good-Ark Electronics Co., Ltd. assumes no responsibility for any damage, liability, or other loss rising from these inaccuracies or errors. Please also pay attention to information published by Suzhou Good-Ark Electronics Co., Ltd. by various means, including our website home page. (http://www.goodark.com)

When using any or all of the information contained in these materials, including product data, diagrams, charts, programs, and algorithms, Please be sure to evaluate all information as a total system before making a final decision on the applicability of the information and products. Suzhou Good-Ark Electronics Co., Ltd. assumes no responsibility for any damage, liability or other loss resulting from the information contained herein.

The prior written approval of Suzhou Good-Ark Electronics Co., Ltd. is necessary to reprint or reproduce in whole or in part these materials.

Please contact Suzhou Good-Ark Electronics Co., Ltd. or an authorized distributor for further details on these materials or the products contained herein.